

US00D657093S

(12) United States Design Patent (10) Patent No.:

Snyder

(10) Patent No.: US D657,093 S

(45) **Date of Patent: ** Apr. 3, 2012**

(54) HEAT REFLECTIVE MATERIAL

- (75) Inventor: Zach Snyder, Portland, OR (US)
- (73) Assignee: Columbia Sportswear North America, Inc., Portland, OR (US)
- (**) Term: 14 Years
- (21) Appl. No.: 29/346,786
- (22) Filed: Nov. 5, 2009
- (51) LOC (9) Cl. 29-03
- (52) U.S. Cl. D29/101.1

(56) **References Cited**

U.S. PATENT DOCUMENTS

D119,351	S	*	3/1940	Tabin D5/56
D130,877	S	*	12/1941	Tips D5/47
D154,151	S	*	6/1949	Ryan D6/582
7,226,879	B2	*	6/2007	Tilton et al 442/327
D551,407	S	*	9/2007	Caruso et al D32/40
D573,354	S	*	7/2008	Nam D5/62
D583,568	S	*	12/2008	Sordi D5/28
D631,262	S	*	1/2011	Evans D5/56
D638,224	S	*	5/2011	Ko et al D5/56

8/1988

FOREIGN PATENT DOCUMENTS

- JP 63-125525
- * cited by examiner

Primary Examiner — Susan Bennett Hattan

Assistant Examiner — Barbara B Lohr

(74) Attorney, Agent, or Firm — Schwabe, Williamson & Wyatt, P.C.

(57) **CLAIM** The ornamental design of a heat reflective material, as shown

and described.

DESCRIPTION

FIG. **1** is an elevational view of a heat reflective material; FIG. **2** is an enlarged elevational view thereof, taken from any

area in the design;

FIG. **3** is a cross-sectional side elevational view thereof, taken in the direction of line **3-3** in FIG. **1**;

FIG. **4** is a top perspective view of the heat reflective material as used in a sleeping bag;

FIG. **5** is a front perspective view of the heat reflective material as used in footwear;

FIG. **6** is a front perspective view of the heat reflective material as used in legwear;

FIG. 7 is a rear perspective view of the heat reflective material as used in a sock;


FIG. 8 is a rear perspective view of the heat reflective material as used in handwear;

FIG. 9 is a front perspective view of the heat reflective material as used in outerwear; and,

FIG. **10** is a rear perspective view of the heat reflective material as used in footwear.

The broken lines in the drawings depict environmental subject matter only and form no part of the claimed design.

1 Claim, 3 Drawing Sheets



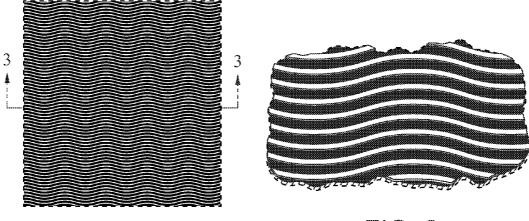
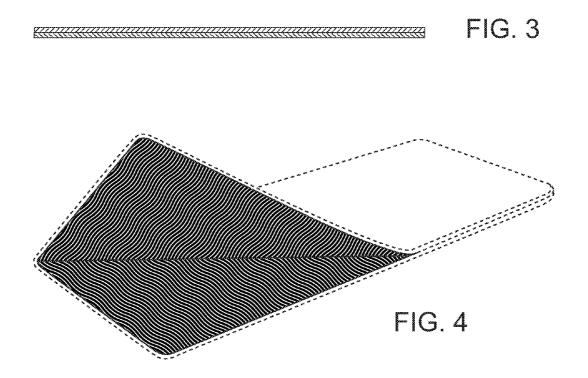
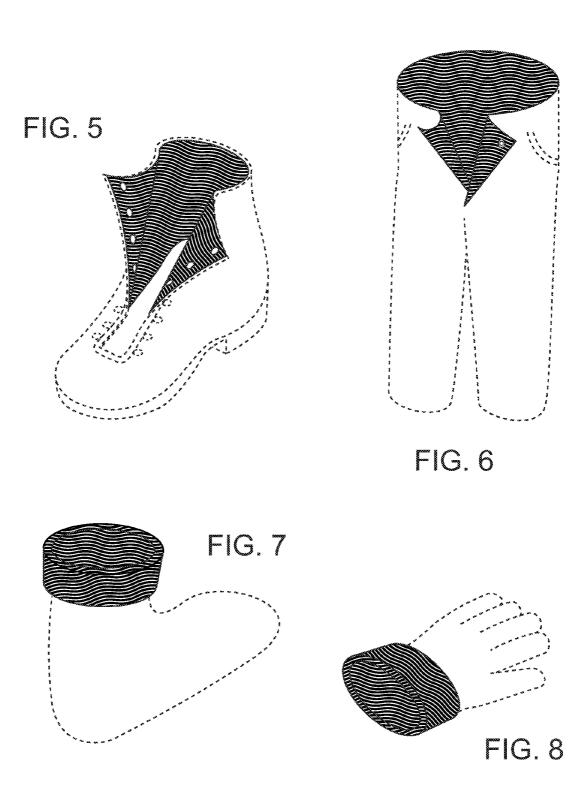


FIG. 1









Sheet 3 of 3

